

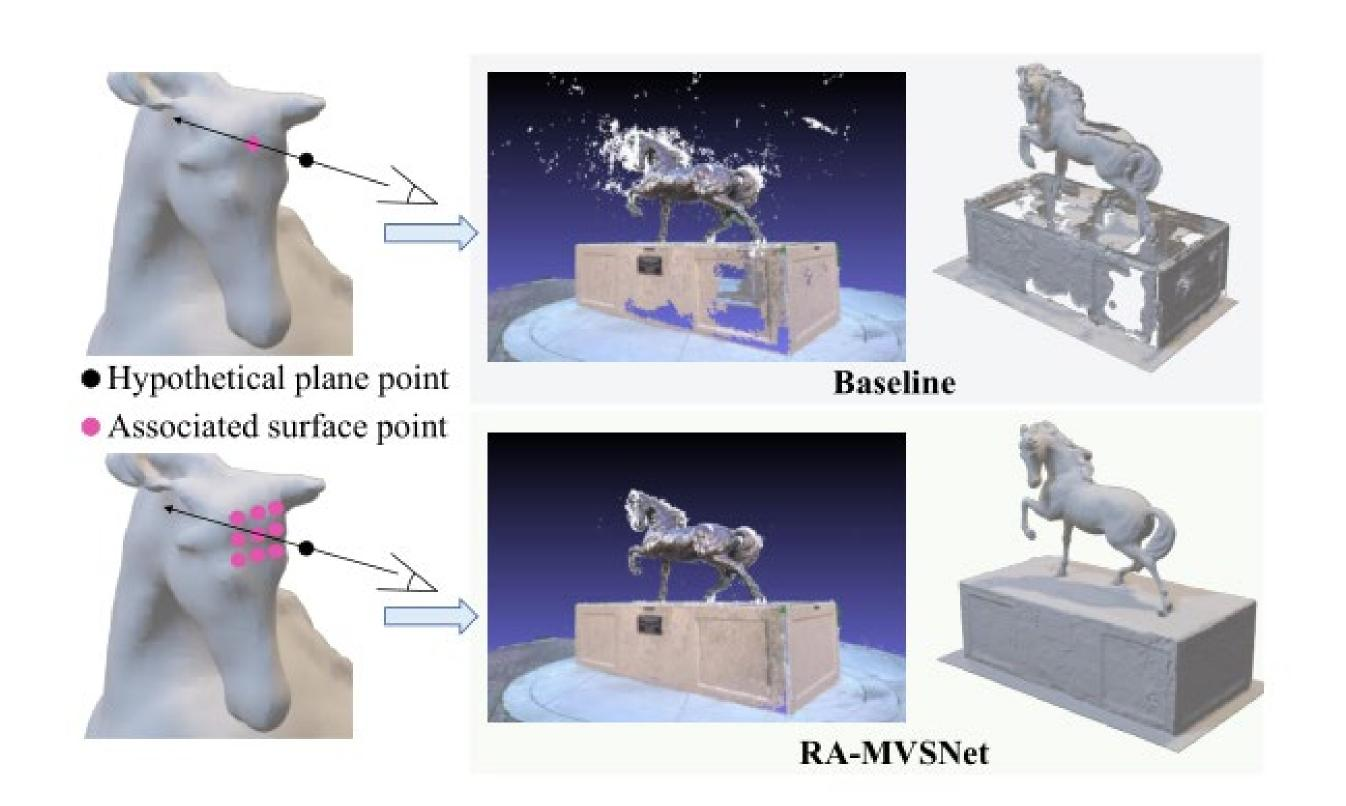
# Multi-View Stereo Representation Revisit: Region-Aware MVSNet

Yisu Zhang, Jianke Zhu\*, Lixiang Lin Zhejiang University

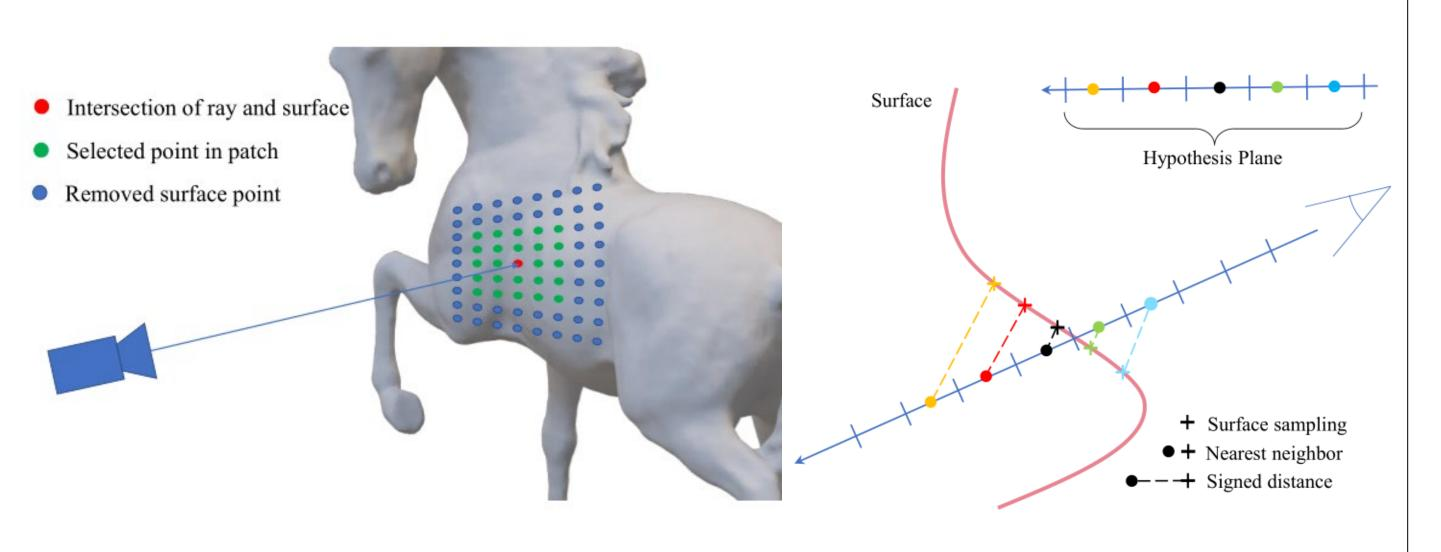


#### **Motivation**

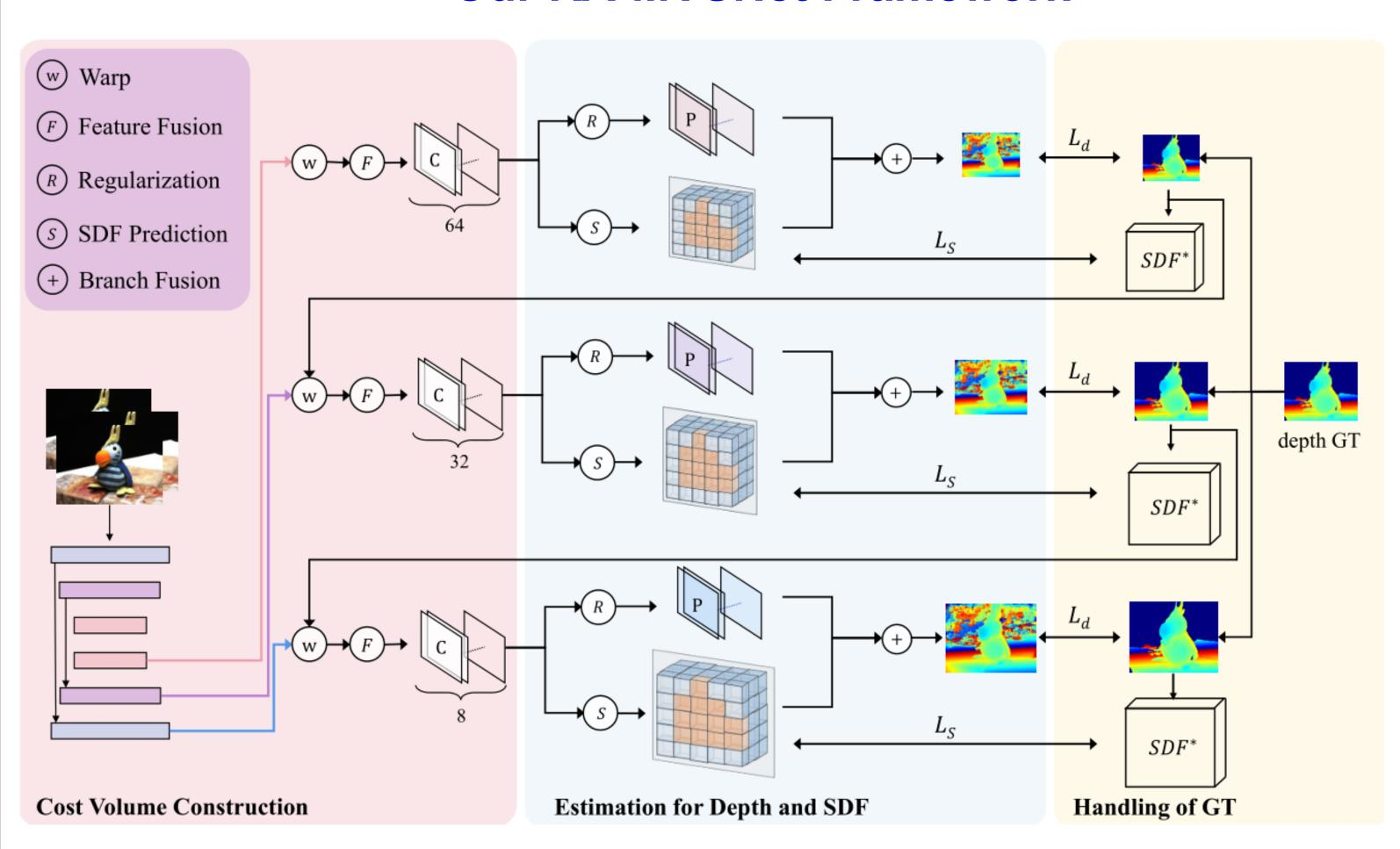
- Most of the existing approaches only estimate the pixel-wise depth value by minimizing the gap between the predicted point and the intersection of ray and surface, which usually ignore the surface topology.
- ➤ Patch-awared could benefit textureless regions and surface boundary



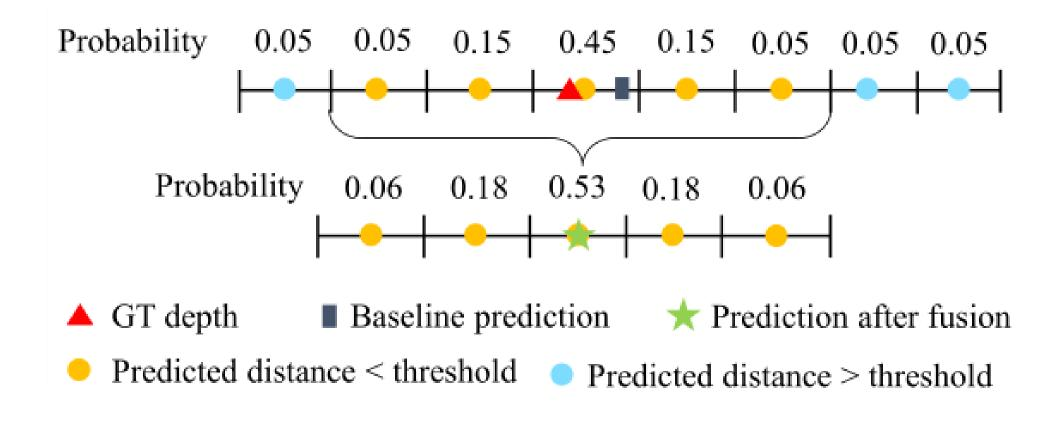
## Patch-based nearest neighbor



## **Our RA-MVSNet Framework**



- Introduce point-to-surface distance supervision of sampled points to expand the perception range predicted by the model, which achieves complete estimation in textureless areas and reduce outliers in object boundary regions.
- Compute the signed distance between point sets based on the triangulated mesh, which trades off between accuracy and speed.



## **Volume fusion**

➤ How to make predictions more accurate.

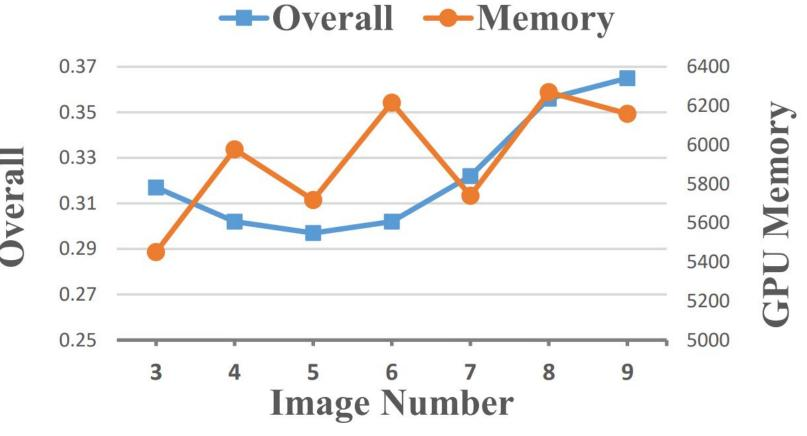
#### Results

>F-score on Tanks and Temples benchmark


Method	Intermediate								Advanced							
Method	Mean	Fam.	Fra.	Hor.	Lig.	M60	Pan.	Pla.	Tra.	Mean	Aud.	Bal.	Cou.	Mus.	Pal.	Tem.
MVSNet [40]	43.48	55.99	28.55	25.07	50.79	53.96	50.86	47.90	34.69							
Point-MVSNet	48.27	61.79	41.15	34.20	50.79	51.97	50.85	52.38	43.06	-	-	-	-	-	-	-
CVP-MVSNet [38]	54.03	76.50	47.74	36.34	55.12	57.28	54.28	57.43	47.54	-	-	-	-	-	-	-
P-MVSNet [5]	55.62	70.04	44.64	40.22	65.20	55.08	55.17	60.37	54.29	-	-	-	-	-	-	-
$D^2$ HC-RMVSNet [37]	59.20	74.69	56.04	49.42	60.08	59.81	59.61	60.04	53.92	-	-	-	-	-	-	-
RayMVSNet [33]	59.48	78.55	61.93	45.48	57.59	61.00	59.78	59.19	52.32	-	-	-	-	-	-	-
PatchmatchNet [31]	53.15	66.99	52.64	43.24	54.87	52.87	49.54	54.21	50.81	32.31	23.69	37.73	30.04	41.80	28.31	32.29
CasMVSNet [13]	56.84	76.37	58.45	46.26	55.81	56.11	54.06	58.18	49.51	31.12	19.81	38.46	29.10	43.87	27.36	28.11
AA-RMVSNet [32]	61.51	77.77	59.53	51.53	64.02	64.05	59.47	60.85	55.50	33.53	20.96	40.15	32.05	46.01	29.28	32.71
GBi-Net [23]	61.42	79.77	67.69	51.81	61.25	60.37	55.87	60.67	53.89	37.32	29.77	42.41	36.30	47.69	31.11	36.93
EPP-MVSNet [22]	61.68	77.86	60.54	52.96	62.33	61.69	60.34	62.44	55.30	35.72	21.28	39.74	35.34	49.21	30.00	38.75
TransMVSNet [8]	63.52	80.92	65.83	56.94	62.54	63.06	60.00	60.20	<b>58.67</b>	37.00	24.84	44.59	34.77	46.49	34.69	36.62
Uni-MVSNet [25]	64.36	81.20	66.43	53.11	63.46	66.09	64.84	62.23	57.53	38.96	28.33	44.36	39.74	52.89	33.80	34.63
RA-MVSNet (ours)	65.72	82.44	66.61	58.40	64.78	67.14	65.60	62.74	58.08	39.93	29.17	46.05	40.23	53.22	34.62	36.30

#### ➤ Results on DTU

Method	ACC.(mm) ↓	Comp.(mm) $\downarrow$	Overall(mm) $\downarrow$
Furu [11]	0.613	0.941	0.777
Gipuma [12]	0.283	0.873	0.578
COLMAP [27]	0.400	0.664	0.532
SurfaceNet [15]	0.450	1.040	0.745
MVSNet [40]	0.396	0.527	0.462
Point-MVSNet [4]	0.342	0.411	0.376
AA-RMVSNet [32]	0.376	0.339	0.357
CasMVSNet [13]	0.325	0.385	0.355
UCS-Net [6]	0.338	0.349	0.344
Uni-MVSNet [25]	0.352	0.278	0.315
TransMVSNet [8]	0.321	0.289	0.305
GBi-Net [23]	0.327	0.268	0.298
RA-MVSNet (ours)	0.326	0.268	0.297



#### ➤ Qualitative results on DTU



## ➤ Qualitative results on Tanks&Temples








M60





Family Panther

Museum

Train

Playground