

# **ZegCLIP:** Towards Adapting CLIP for Zero-shot Semantic Segmentation

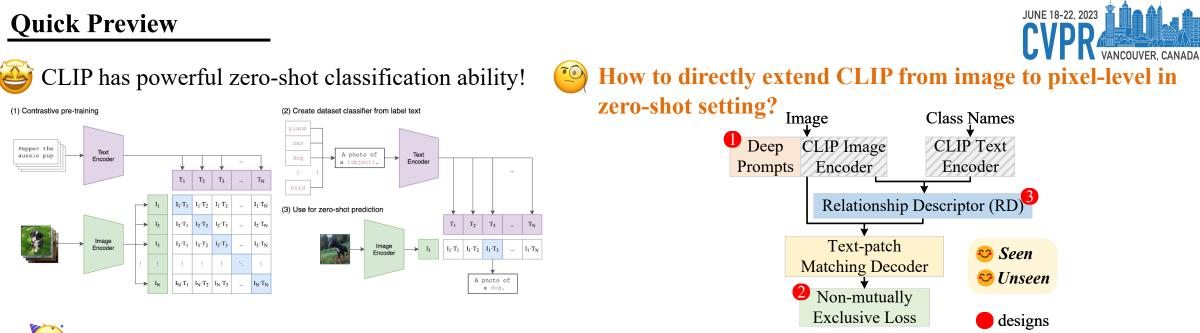
Ziqin Zhou<sup>1</sup> Yinjie Lei<sup>2</sup> Bowen Zhang<sup>1</sup> Lingqiao Liu<sup>1</sup>\*(Corr) Yifan Liu<sup>1</sup> <sup>1</sup>The University of Adelaide, Australia <sup>2</sup>Sichuan University, China

Paper: https://arxiv.org/abs/2212.03588

Github: https://github.com/ZiqinZhou66/ZegCLIP







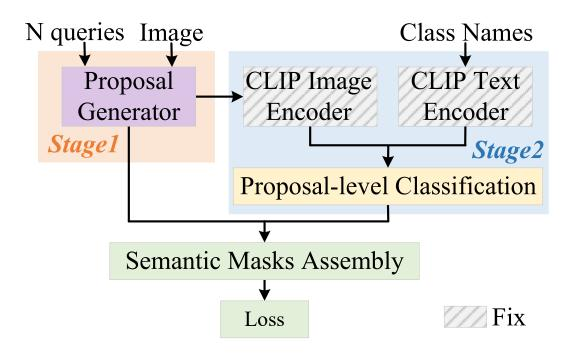
# 👸 Contribution

- ✓ We propose an efficient **one-stage** straightforward paradigm based on CLIP;
- ✓ We transfer the CLIP's image-level classification ability to dense prediction tasks while maintaining the advanced zero-shot knowledge;
- ✓ We figure out three designs to achieve competitive results on seen classes while extremely improving the performance on novel classes;
- ✓ Our method demonstrates superior performance, outperforming the state-of-the-art methods by a large margin under both "inductive" and "transductive" zero-shot settings on three public benchmark datasets.
- ✓ Compared with the two-stage method, our method has achieved a speedup of about 5 times faster during inference and shows competitive generalization ability.

# Introduction



## Review of previous zero-shot semantic segmentation methods based on CLIP



#### <u>Two-stage Pipeline:</u>

- Stage1: Generate class-agnostic proposals;
- Stage 2: Feed the cropped regions to CLIP for classification.

Advantage: Inherent zero-shot ability of CLIP.

Disadvantage:Increase computational cost.

## CLIP is still utilized for image-level classification.

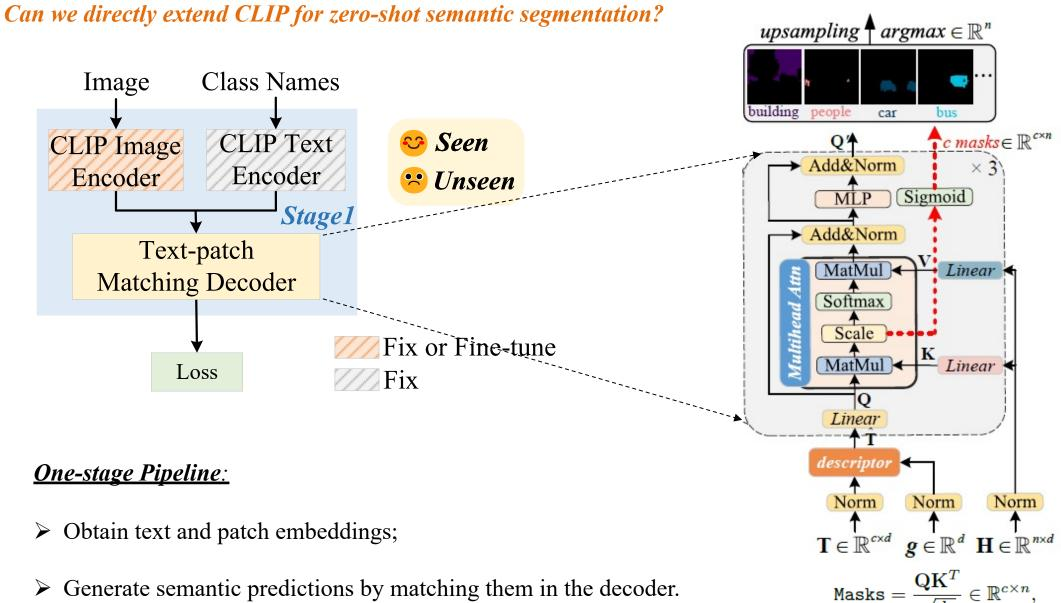


How about directly extending CLIP for zero-shot dense prediction?



# Motivation



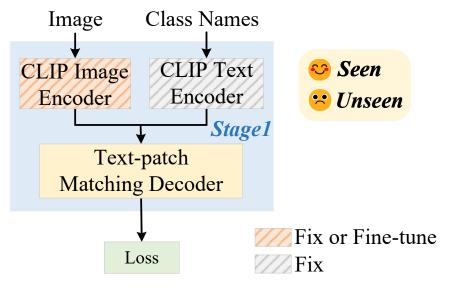


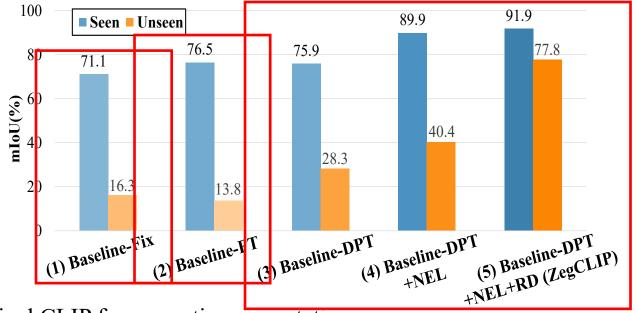
(»))

# Motivation



#### Can we directly extend CLIP for zero-shot semantic segmentation?





Using the original CLIP for semantic segmentation: Insufficient visual presentation due to CLIP is only pretrained on image-level;

**Observation & Challenges:** 

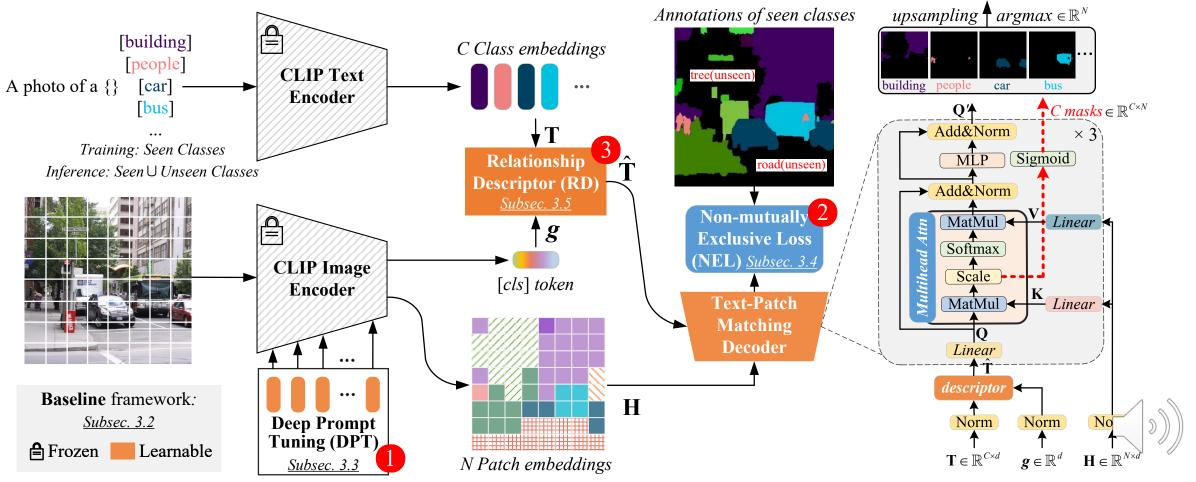
Finetuning CLIP image encoder on base dataset:

Better performance on seen classes but leads to overbias problem in zero-shot;

? How to extend CLIP into zero-shot segmentation? We propose efficient designs to adapt CLIP's ability from image to pixel-le el.

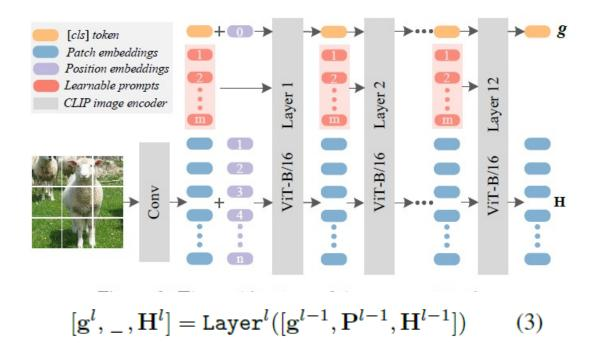


- > Design 1: Deep Prompt Tuning (DPT) instead of fine-tuning or fixing for the CLIP image encode.
- > Design 2: Applying Non-mutually Exclusive Loss (NEL) instead of Mutually Exclusive Loss.
- Design 3: Introducing Relationship Descriptor (RD) to incorporate the image-level prior into text embedding before matching text-patch embeddings from CLIP in decoder:



Design 1: Deep Prompt Tuning (DPT)

Fixing or Fine-tuning V.S. Deep Prompt Tuning



# JUNE 18-22, 2023 JUNE 18-22, 2023 VANCOUVER, CANADA

Design 2: Non-mutually Exclusive Loss (NEL)

CrossEntropy(Softmax(.)) V.S. BinaryCrossEntropy(Sigmoid(.))

$$\mathcal{L}_{\texttt{focal}} = -\frac{1}{\mathrm{hw}} \sum_{i=1}^{\mathrm{hw}} (1-y_i)^{\gamma} \times \hat{y} \mathrm{log}(y_i) + y_i^{\gamma} \times (1-\hat{y_i}) \mathrm{log}(1-y_i),$$
(4)

$$\mathcal{L}_{\text{dice}} = 1 - \frac{2\sum_{i=1}^{\text{hw}} y_i \hat{y}_i}{\sum_{i=1}^{\text{hw}} y_i^2 + \sum_{i=1}^{\text{hw}} \hat{y}_i^2},$$
(5)

$$\mathcal{L} = \alpha \cdot \mathcal{L}_{\text{focal}} + \beta \cdot \mathcal{L}_{\text{dice}}, \tag{6}$$

where  $\gamma = 2$  balances hard and easy samples and  $\{\alpha, \beta\}$  are coefficients to combine focal loss and dice loss.





#### > Design 3: Relationship Descriptor

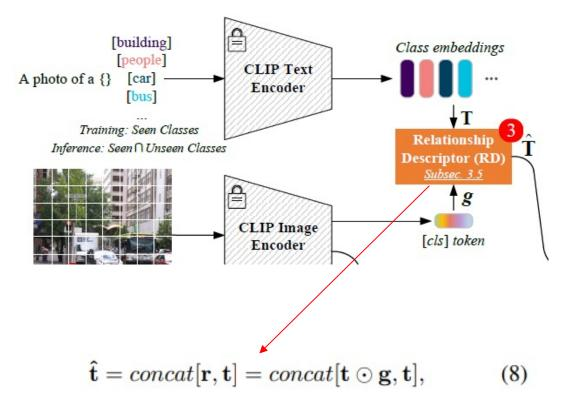


Table 4. Effect of different formats of text queries  $\mathbf{\hat{t}}$ .

dim	format of $\hat{\mathbf{t}}$	pAcc	mIoU(S)	mIoU(U)	hIoU
	t	86.8	89.5	33.7	49.0
	t⊙g	93.1	90.2	68.4	77.8
512	lt-gl	92.4	90.6	64.2	75.1
	t-g	88.7	87.9	46.5	60.8
	t+g	82.2	89.9	13.9	24.1
	[t, g]	88.9	88.8	39.3	54.5
	[t⊙g, t]	94.6	91.9	<b>77.8</b>	84.3
512*2	[lt-gl, t]	90.9	91.5	54.2	68.1
512+2	[t⊙g, t+g]	88.3	90.0	38.0	53.4
	[t+g, t]	82.8	89.4	20.7	33.6
	[t⊙g,  t-g ]	94.1	91.2	73.9	81.6
512*3	[t⊙g,  t-g , t]	93.4	91.6	67.3	77.6

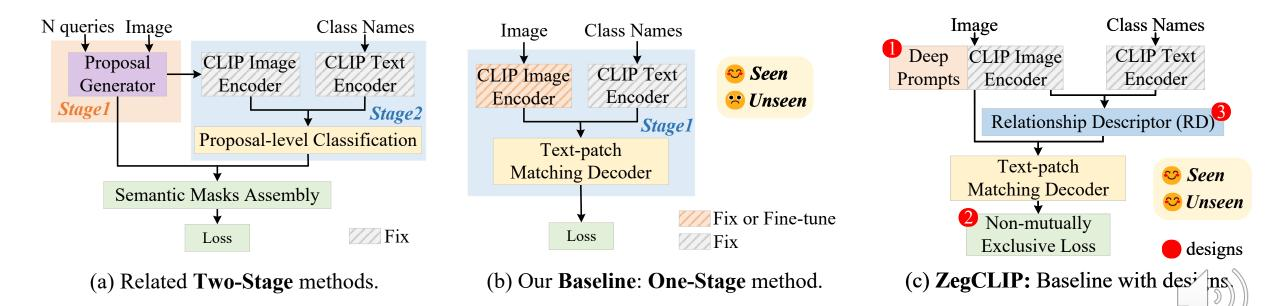
dot product and absolute difference
sum and concatenate operation





Differences between our approach and related zero-shot methods based on CLIP.

Methods	Stages	Need extra image encoder?	CLIP as classifier?	Can do inductive?
SimBase		$\checkmark$	$\checkmark$	$\checkmark$
ZegFormer	two	$\checkmark$	$\checkmark$	$\checkmark$
MaskCLIP+		$\checkmark$	×	×
ZegCLIP	one	×	×	$\checkmark$



# **Experiments**

JUNE 18-22, 2023

#### **Benchmarks:**

- PASCAL VOC 2012 contains 10,582 augmented images for training and 1,449 for validation. We also ignore the ``background" category and use 15 classes as the seen part and 5 classes as the unseen part.
- COCO-Stuff 164K is a large-scale dataset that contains 171 categories with 118,287 images for training and 5,000 for testing. The whole dataset is divided into 156 seen classes and 15 unseen classes.
- PASCAL Context includes 60 classes with 4,996 for training and 5,104 for testing. The dataset is divided into 50 known classes (including ``background") and the rest 10 classes as used as unseen classes in the test set.

Seen classes  $C^S$  Unseen classes  $C^U$   $C^S \cap C^U = \emptyset$ 

# **Training:**

Inductive: name of unseen classes are unavailable

Training images and ground truth of seen classes C<sup>S</sup>

 $\succ \underline{Transductive:} \text{ name of unseen classes are available}$ Training images, ground truth of seen classes C<sup>S</sup> and name of unseen classes C<sup>U</sup> **Inference:** Per-pixel classicization on  $C^S \cup C^U$ 

## **Evaluation Metrics:**

- pAcc, mIoU on both seen and unseen classes
- hIoU among seen and unseen classes

 $hIoU = \frac{2 * mIoU(S) * mIoU(U)}{mIoU(S) + mIoU(U)}.$ 



#### **Comparison with the state-of-the-art methods on three public benchmark datasets:**

Table 2. Comparison with the state-of-the-art methods on PASCAL VOC 2012, COCO-Stuff 164K, and PASCAL Context datasets. "ST" represents applying self-training via generating pseudo labels on all unlabeled pixels, while " $\dagger$ "+"ST" denotes that pseudo labels are merely annotated on unseen pixels excluding the ignore part.

Methods		PASCAL	VOC 2012			COCO-S	tuff 164K			PASCAI	Context	
Methods	pAcc	mIoU(S)	mIoU(U)	hIoU	pAcc	mIoU(S)	mIoU(U)	hIoU	pAcc	mIoU(S)	mIoU(U)	hIoU
Inductive									•			
SPNet [44]	-	78.0	15.6	26.1	-	35.2	8.7	14.0	-	-	-	-
ZS3 [3]	-	77.3	17.7	28.7	-	34.7	9.5	15.0	52.8	20.8	12.7	15.8
CaGNet [17]	80.7	78.4	26.6	39.7	56.6	33.5	12.2	18.2	-	24.1	18.5	21.2
SIGN [10]	-	75.4	28.9	41.7	-	32.3	15.5	20.9	-	-	-	-
Joint [1]	-	77.7	32.5	45.9	-	-	-	-	-	33.0	14.9	20.5
ZegFormer [12]	-	86.4	63.6	73.3	-	36.6	33.2	34.8	-	-	-	-
zsseg [49]	90.0	83.5	72.5	77.5	60.3	39.3	36.3	37.8	-	-	-	-
ZegCLIP (Ours)	94.6	91.9	77.8	84.3	62.0	40.2	41.4	40.8	76.2	46.0	54.6	49.9
Transductive												
SPNet+ST [44]	-	77.8	25.8	38.8	-	34.6	26.9	30.3	-	-	-	-
ZS5 [3]	-	78.0	21.2	33.3	-	34.9	10.6	16.2	49.5	27.0	20.7	23.4
CaGNet+ST [17]	81.6	78.6	30.3	43.7	56.8	35.6	13.4	19.5	-	-	-	-
STRICT [34]	-	82.7	35.6	49.8	-	35.3	30.3	34.8	-	-	-	-
zsseg+ST [49]	88.7	79.2	78.1	79.3	63.8	39.6	43.6	41.5	-	-	-	-
ZegCLIP+ST (Ours)	95.1	91.8	82.2	86.7	68.8	40.6	54.8	46.6	77.2	46.6	65.4	54.4
MaskCLIP+ [56]	-	88.8	86.1	87.4	-	38.1	54.7	45.0	-	44.4	66.7	53.3
<sup>†</sup> ZegCLIP+ST (Ours)	96.2	92.3	89.9	91.1	69.2	40.7	59.9	48.5	77.3	46.8	68.5	55.6
Fully Supervised												
ZegCLIP (Ours)	96.3	92.4	90.9	91.6	69.9	40.7	63.2	49.6	77.5	46.5	78.7	56.9



#### **Qualitative results on COCO-Stuff 164K:**

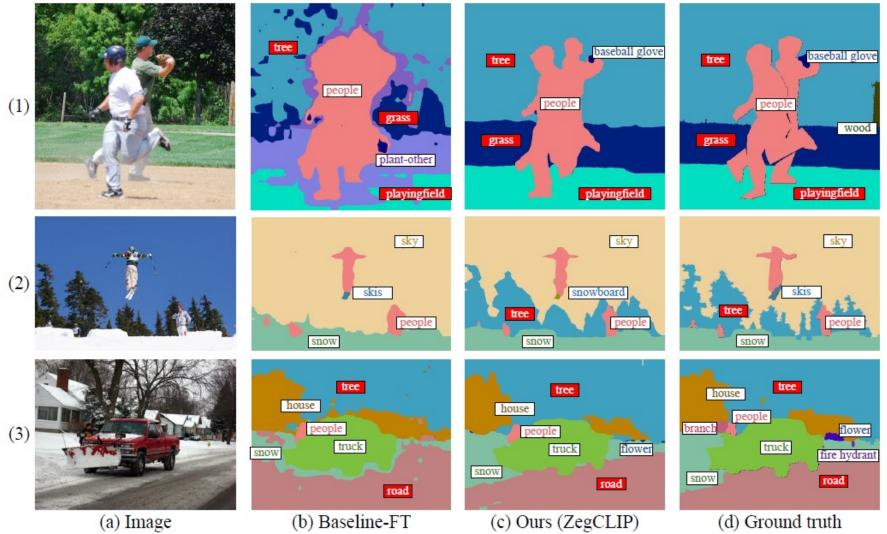


Figure 4. Qualitative results on COCO-Stuff 164K. (a) are the original testing images; (b) represent the performance of our proposed one-stage baseline (fine-tuning the image encoder); (c) are the visualization results of our proposed ZegCLIP; (d) are the ground truths of each image. Note that the white and red tags represent seen and unseen classes separately.

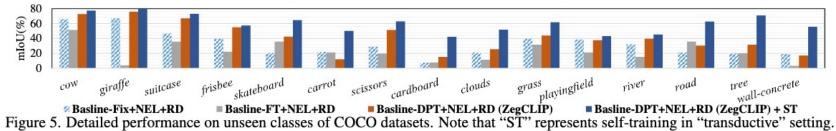




#### **Effectiveness of our proposed designs:**

PASCAL VOC 2012					COCO-Stuff 164K			
pAcc	mIoU(S)	mIoU(U)	hIoU	pAcc	mIoU(S)	mIoU(U)	hIol	
69.3	71.1	16.3	26.5	33.3	17.1	15.4	16.2	
85.5	85.2	36.6	51.2	52.4	31.7	20.8	25.1	
86.0	82.5	46.6	59.6	41.0	23.3	23.4	23.3	
89.6	83.3	66.4	73.9	53.7	32.3	32.5	32.4	
77.3	76.5	13.8	23.4	48.4	32.4	17.5	22.7	
83.8	84.1	27.5	41.4	56.5	39.9	25.4	31.0	
79.4	77.8	20.7	32.7	54.0	39.6	22.4	28.0	
89.6	90.2	42.4	57.7	60.2	42.7	22.3	29.	
76.2	75.9	28.3	41.2	39.0	22.5	17.5	19.'	
89.2	89.9	40.4	55.7	58.5	38.0	27.4	31.8	
85.5	81.0	55.2	65.7	46.4	28.4	27.8	28.	
94.6	91.9	77.8	84.3	62.0	40.2	41.4	40.8	
	69.3 85.5 86.0 89.6 77.3 83.8 79.4 89.6 76.2 89.2 85.5	pAccmIoU(S)69.371.185.585.286.082.589.683.377.376.583.884.179.477.889.690.276.275.989.289.985.581.0	pAccmIoU(S)mIoU(U)69.371.116.385.585.236.686.082.546.689.683.366.477.376.513.883.884.127.579.477.820.789.690.242.476.275.928.389.289.940.485.581.055.2	pAccmIoU(S)mIoU(U)hIoU69.371.116.326.585.585.236.651.286.082.546.659.689.683.366.473.977.376.513.823.483.884.127.541.479.477.820.732.789.690.242.457.776.275.928.341.289.289.940.455.785.581.055.265.7	pAccmIoU(S)mIoU(U)hIoUpAcc69.371.116.326.533.385.585.236.651.252.486.082.546.659.641.089.683.366.473.953.777.376.513.823.448.483.884.127.541.456.579.477.820.732.754.089.690.242.457.760.276.275.928.341.239.089.289.940.455.758.585.581.055.265.746.4	pAccmIoU(S)mIoU(U)hIoUpAccmIoU(S)69.371.116.326.533.317.185.585.236.651.252.431.786.082.546.659.641.023.389.683.366.473.953.732.377.376.513.823.448.432.483.884.127.541.456.539.979.477.820.732.754.039.689.690.242.457.760.242.776.275.928.341.239.022.589.289.940.455.758.538.085.581.055.265.746.428.4	pAccmIoU(S)mIoU(U)hIoUpAccmIoU(S)mIoU(U)69.371.116.326.533.317.115.485.585.236.651.252.431.720.886.082.546.659.641.023.323.489.683.366.473.953.732.332.577.376.513.823.448.432.417.583.884.127.541.456.539.925.479.477.820.732.754.039.622.489.690.242.457.760.242.722.376.275.928.341.239.022.517.589.289.940.455.758.538.027.485.581.055.265.746.428.427.8	

Table 5. Quantitative results on VOC and COCO dataset to demonstrate the effectiveness of our proposed three designs.



#### **Efficiency comparison:**

Table 3. Efficiency comparison with different metrics. All models are evaluated on a single 1080Ti GPU. #Params represents the number of learnable parameters in the whole framework.

Datasets	Methods	$\#Params(M) \downarrow$	$Flops(G) \downarrow$	FPS ↑
VOC	ZegFormer [12]	60.3	1829.3	1.7
VUC	ZegCLIP	13.8	110.4	9.0
COCO	ZegFormer [12]	60.3	1875.1	1.5
COCO	ZegCLIP	14.6	123.9	6.7

# **Generalization ability:**

Table 7. Generalization ability to other datasets.

source	target	method	pAcc	mIoU	mAcc
		Zegformer [12]	56.8	36.1	64.0
	Context	ZegCLIP	60.9	41.2	68.4
сосо		<b>†</b> ZegCLIP+ST	68.4	45.8	70.9
0000		Zegformer [12]	92.8	85.6	92.7
	VOC	ZegCLIP	96.9	93.6	96.4
		<b>†</b> ZegCLIP+ST	97.2	94.1	96.7



# **Ablation Study**

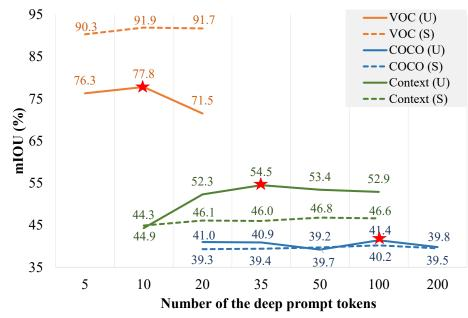


#### **Effect of using advanced loss function:**

Table 6. Comparison of introducing advanced loss function. Note that "plain" represents merely Binary Cross Entropy (BCE), while "plus" means adding focal loss on BCE and dice loss

dataset	loss	pAcc	mIoU(S)	mIoU(U)	hIoU
VOC	plain	93.4	89.7	73.6	80.9
VOC	plus	94.6	91.9	77.8	84.3
сосо	plain	59.8	38.8	39.0	38.9
COCO	plus	62.0	40.2	41.4	40.8
Contoxt	plain	75.3	43.5	50.0	46.5
Context	plus	76.2	46.0	54.6	49.9

#### **Effect of number of deep prompt tokens:**



# **Effect of single and multiple text templates:**

Table 9. Comparison of using single and multiple templates on COCO-Stuff 164K and PASCAL Context datasets.

dataset	template	pAcc	mIoU(S)	mIoU(U)	hIoU
СОСО	single	61.4	39.5	40.6	40.0
	multiple	62.0	40.2	41.4	<b>40.8</b>
Contaxt	single	75.8	45.1	52.1	48.3
Context	multiple	76.2	46.0	54.6	<b>49.9</b>

#### Effect of depth of deep prompt tokens:

Table 8. Effect of the depth of deep prompt tuning on VOC.


layer	pAcc	mIoU(S)	mIoU(U)	hIoU
1	91.4	87.5	67.8	76.4
$1 \rightarrow 3$	91.7	86.7	70.2	77.6
$1 \rightarrow 6$	92.7	87.8	75.3	81.1
$1 \rightarrow 9$	93.3	88.9	72.4	79.8
$1 \rightarrow 12$	94.6	91.9	77.8	84.3
$10 \rightarrow 12$	92.5	88.3	70.9	78.6
$7 \rightarrow 12$	92.5	89.0	68.0	77.1
4→12	93.6	91.5	66.9	77.3



#### **Visualization Results**

Ground Truth

ZegCLIP(Ours)



 $\square )))$ 

ANCOUVER, CANADA

People (seen)

Fence (seen)

Tennis racket (seen)

Playingfiled (unseen)



- ✓ Successfully extending CLIP into zero-shot semantic segmentation with **one-stage** straight-forward paradigm.
- ✓ Three **simple-but-effective designs** to achieve competitive results on seen classes while extremely improving performance on novel classes.
- ✓ Flexible text queries to handle both "inductive" and "transductive" settings.
- ✓ 5 times faster inference compared with two-stage methods.







